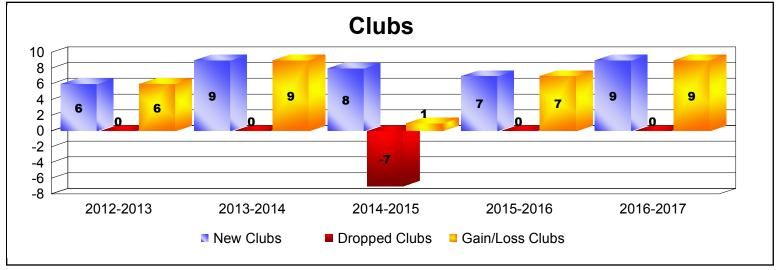
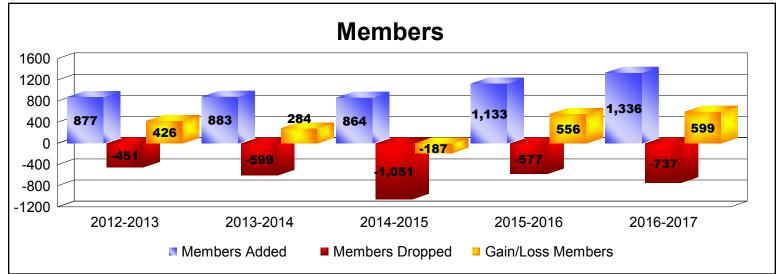
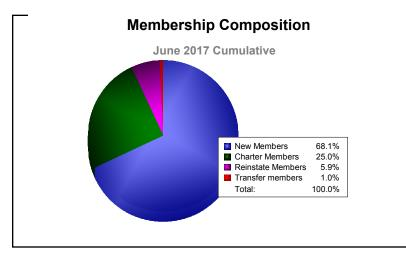
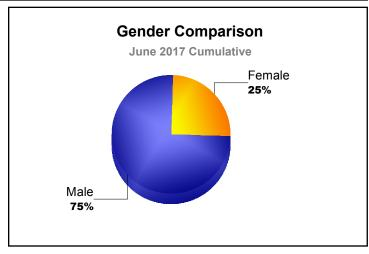
District 3233E1 As of June 2017 Cumulative

Year	New Clubs	Dropped Clubs	Gain/ Loss Clubs	New Members	Charter Members	Reinstate Members	Transfer Members	Total Member Added	Total Members Dropped	Gain/ Loss Members
2012-2013	6	0	6	612	235	22	8	877	-451	426
2013-2014	9	0	9	580	237	55	11	883	-599	284
2014-2015	8	-7	1	524	200	137	3	864	-1051	-187
2015-2016	7	0	7	492	480	155	6	1133	-577	556
2016-2017	9	0	9	910	334	79	13	1336	-737	599
Average	8	-1	6	624	297	90	8	1019	-683	336









MBR0065 Page 1 of 1 7/21/2017 12:52:08PM